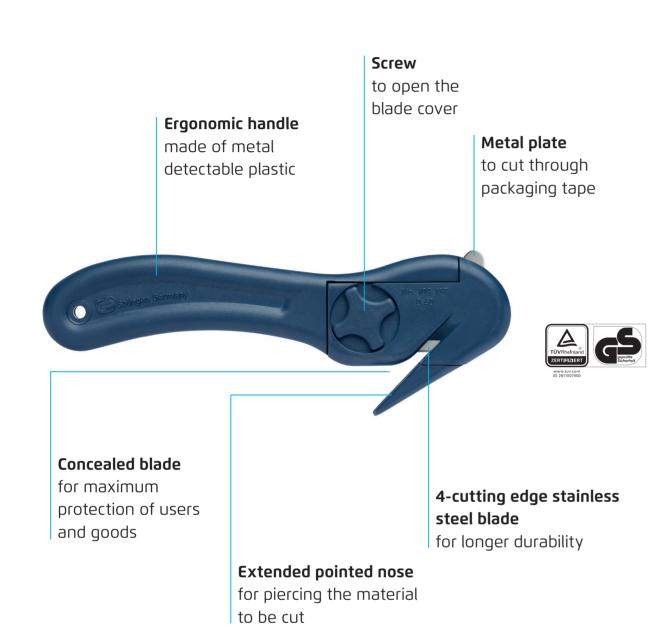
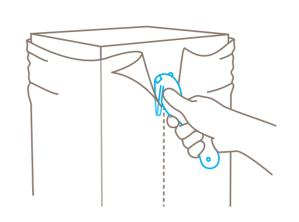
# martor

# SECUMAX COMBI MDP

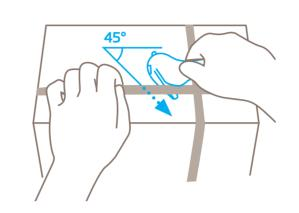


Please note: To ensure your product always functions flawlessly, regularly remove any impurities. For additional safety, we recommend wearing gloves.

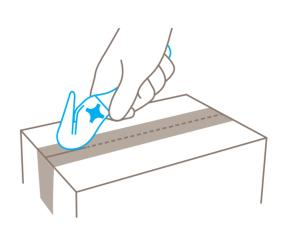
#### USAGE



Use the pointed nose to **pierce** the material to be cut. You can also use it to guide the cut.



For best results, cut plastic strapping band diagonally (at a 45° angle).

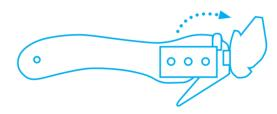


To use the **adhesive tape cutter**, turn the cutting tool around by 180 degrees.

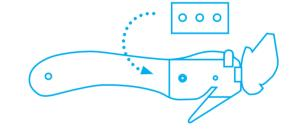
# **BLADE CHANGE**



To access the blade, **manually** loosen the screw.



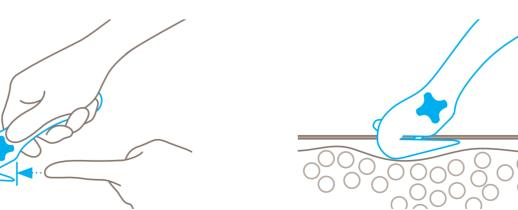
You can now lift up the blade cover and either reverse or replace the blade.



Re-insert the blade **exactly** over the locating lugs and thread.

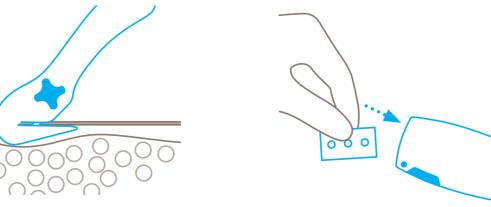


## PROTECTION OF USER



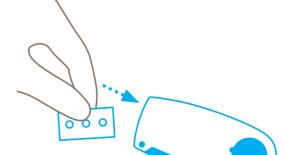
The concealed blade provides a maximum degree of **protection from cut injuries**.

## PROTECTION OF GOODS

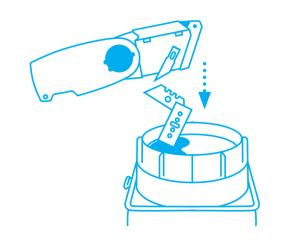


DISPOSAL

The concealed blade will not get into contact with your goods either.



Your SAFEBOX is the best place to store **used** blades.



When the SAFEBOX is full, **empty all contents** into your USED BLADE CONTAINER.